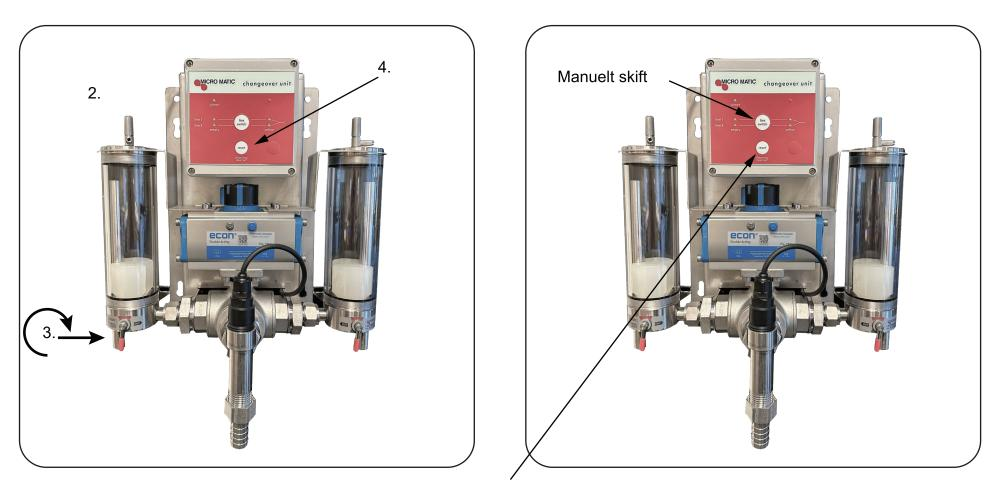
Instruction for Tank Change Over Unit

When one Tank is empty the change over unit automatically switches to the next Tank.

Proceed with the following steps:

- 1: Connect a new full Beer Tank.
- 2: Bleed the Fob Detector.
- 3: Release the float.
- 4: Reset the unit by pressing the "Reset" button.

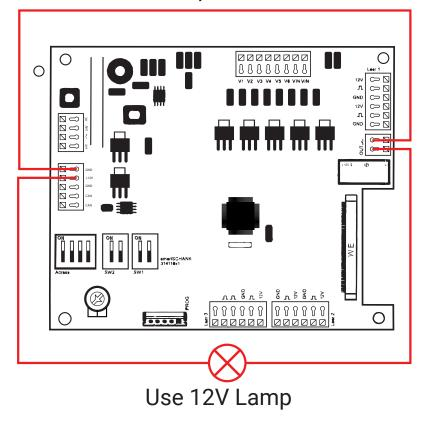


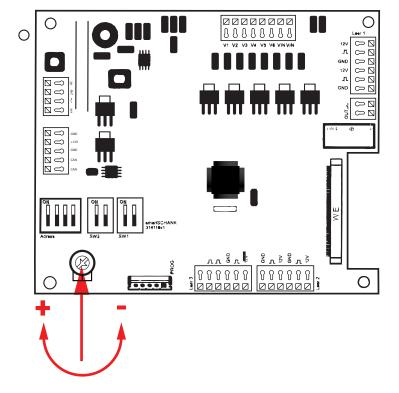


How to connect an external signal lamp

Adjustment of switching pressure

This cable comes preinstalled from MM





Potentiometer for adjustment of the switch pressure.

The potentiometer is set to ~ 1 bar Min. 0 Bar Max. 3 Bar